Financial Highlights for the Third Quarter of FY2017

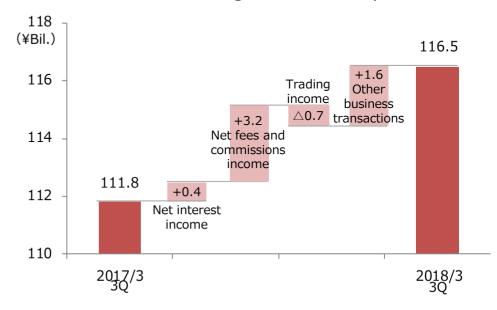
February 7, 2018
THE CHIBA BANK, LTD.

Summary of Financial Results

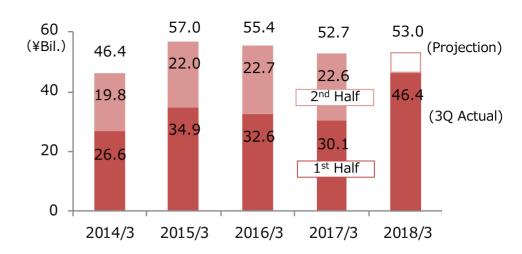
Final Stage - 3 years of co-creation

| Non-consolidated | 2017/3 | 2018/3 | |
|---|--------|--------|--------|
| (¥Bil.) | 3Q | 3Q | Change |
| Gross business profits | 111.8 | 116.5 | 4.6 |
| Net interest income | 93.4 | 93.9 | 0.4 |
| Net fees and commissions income | 13.6 | 16.9 | 3.2 |
| Trading income | 1.8 | 1.1 | △ 0.7 |
| Profit from other business transactions | 2.8 | 4.5 | 1.6 |
| Gains (losses) related to bonds | 0.8 | 2.0 | 1.2 |
| Expenses (-) | 62.0 | 62.0 | 0.0 |
| Real net business income | 49.8 | 54.5 | 4.6 |
| Core net business income | 49.0 | 52.4 | 3.3 |
| Net transfer to general allowance for loan losses (-) | - | - | - |
| Net business income | 49.8 | 54.5 | 4.6 |
| Non-recurrent income and losses | 8.4 | 6.7 | △ 1.7 |
| Disposal of non-performing loans (-) | △ 4.2 | △ 1.9 | 2.2 |
| Gains (losses) related to stocks, etc. | 0.9 | 1.6 | 0.6 |
| Ordinary profit | 58.3 | 61.2 | 2.8 |
| Extraordinary income (loss) | △ 0.4 | △ 0.2 | 0.2 |
| Profit | 41.2 | 43.9 | 2.7 |
| Net credit cost (-) | △ 4.2 | △ 1.9 | 2.2 |
| Consolidated | 2017/3 | 2018/3 | |
| (¥Bil.) | 3Q | 3Q | Change |
| Ordinary profit | 63.8 | 66.7 | 2.9 |
| Profit attributable to owners of parent | 43.9 | 46.4 | 2.5 |

Breakdown of gross business profits

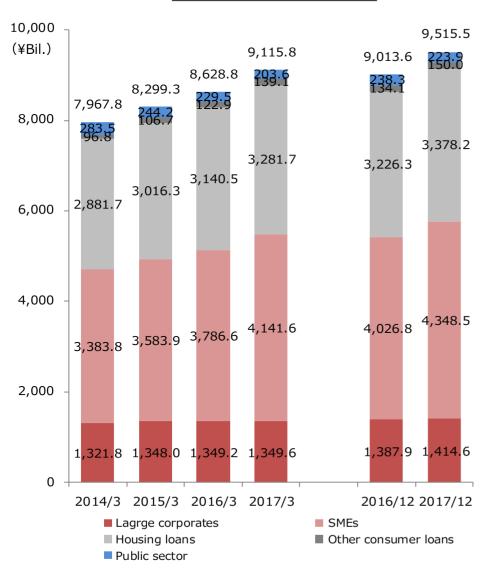


Profit attributable to owners of parent

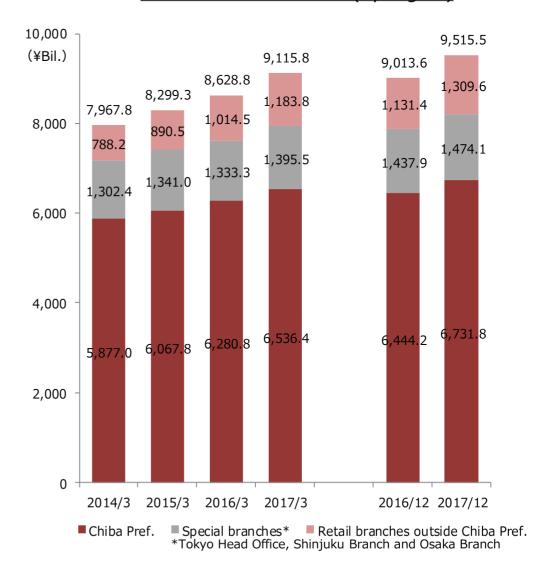


The 13th Medium Term Management Plan Best Bank 2020 Final Stage - 3 years of value co-creation

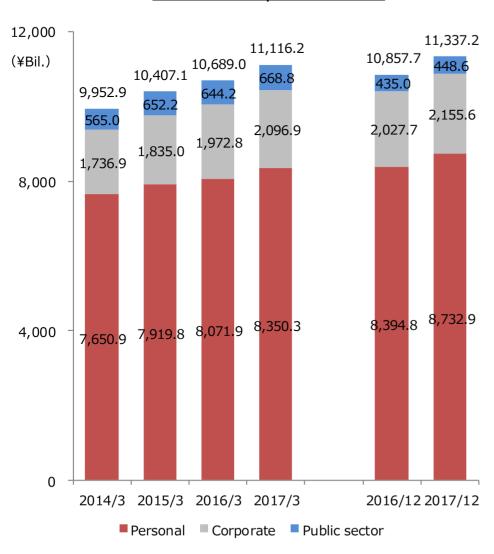
Domestic loan balance



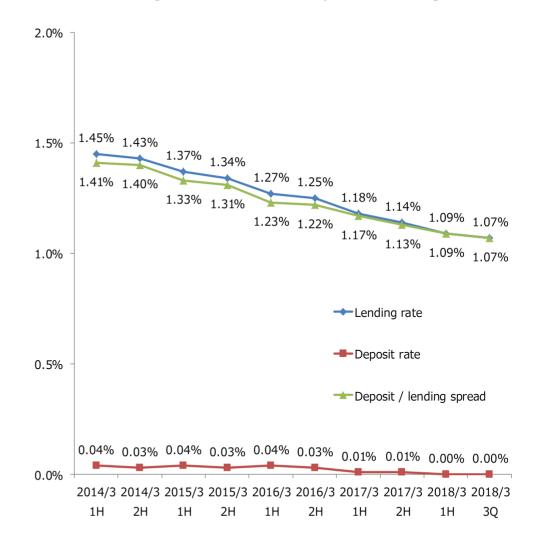
Domestic loan balance (by region)



Domestic deposit balance

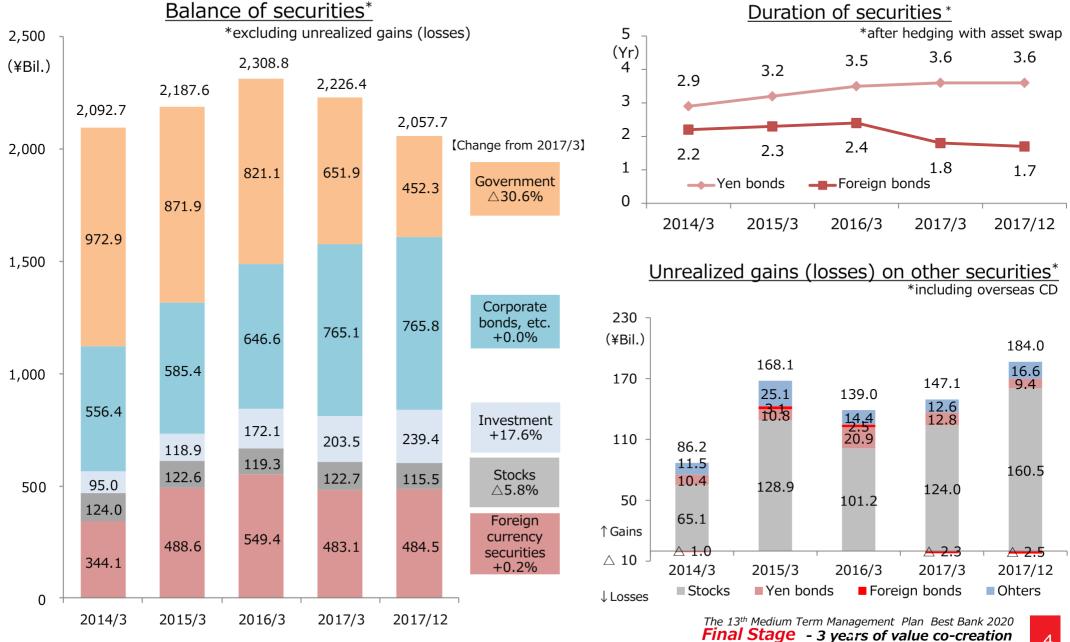


Changes in domestic deposit/lending rates



Securities

Final Stage - 3 years of co-creation



Inquiries related to this presentation should be addressed to

The Chiba Bank, Ltd.
Corporate Planning Division
Investors Relations

Tel:(81) 43-301-8459

Fax:(81) 43-242-9121

e-mail:ir@chibabank.co.jp

This material contains forward-looking statements. These statements are not represented as providing a guarantee of the Bank's future performance, and actual results may be subject to risks and uncertainties. Please note that future performance may be different from the views presented here owing to changes in the operating environment and other factors.