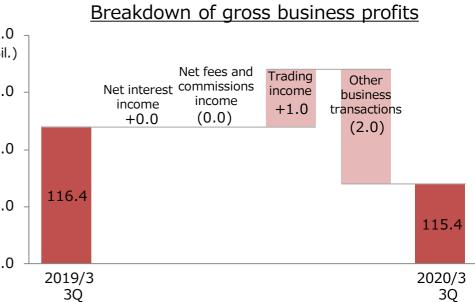
Financial Highlights for the Third Quarter of FY2019 ending March 2020

February 7, 2020 THE CHIBA BANK,LTD.

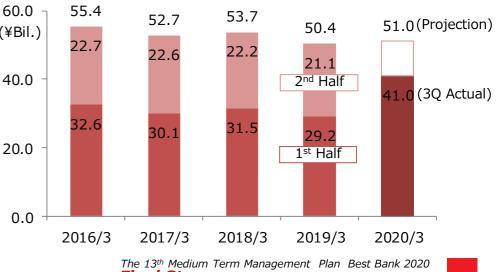
Summary of Financial Results

Final Stage - 3 years of co-creation

Non-consolidated	2019/3 2020/3			<u>Breakdown of c</u>			
(¥Bil.)	3Q	3Q	Change	118.0 (¥Bil.)			
Gross business profits	116.4	115.4	(0.9)	(‡DII.)		Ν	let fees
Net interest income	94.7	94.8	0.0	117.0 -		Net interest ^C income	ommiss incom
Net fees and commissions income	15.7	15.7	(0.0)			+0.0	(0.0
Trading income	0.5	1.6	1.0	116.0 -			
Profit from other business transactions	5.4	3.3	(2.0)				
Gains (losses) related to bonds	4.3	2.0	(2.2)	115.0 -	116.4		
Expenses (-)	60.8	60.6	(0.1)	115.0 -			
Real net business income	55.6	54.8	(0.8)				
Core net business income	51.3	52.8	1.4	114.0 🔟	2019/3		
Excl. gains (losses) on cancellation of investment trusts	47.6	49.1	1.4		3Q		
Net transfer to general allowance for loan losses (-)	0.8	2.3	1.4		P	C'1 11 11	
Net business income	54.8	52.5	(2.3)		Pro	fit attribu	itable
Non-recurrent income and losses	1.3	3.1	1.7	60.0	4		
Disposal of non-performing loans (-)	4.0	4.9	0.9	60.0 (¥Bil.)	55.4	52.7	53
Gains (losses) related to stocks, etc.	1.8	4.4	2.5	(+011.)	22.7	22.6	2
Ordinary profit	56.2	55.6	(0.5)	40.0 -			
Extraordinary income (loss)	(0.1)	(0.0)	0.1	1010			
Profit	40.4	40.0	(0.3)		32.6	30.1	3:
Net credit cost (-)	4.8	7.3	2.4	20.0 -		50.1	
Consolidated (¥Bil.)	2019/3 3Q	2020/3 3Q	Change	0.0 -			
Ordinary profit	59.6	58.8	(0.7)		2016/3	2017/3	20
Profit attributable to owners of parent	41.4	41.0	(0.4)			The 13th Mediu	m Term]e - :



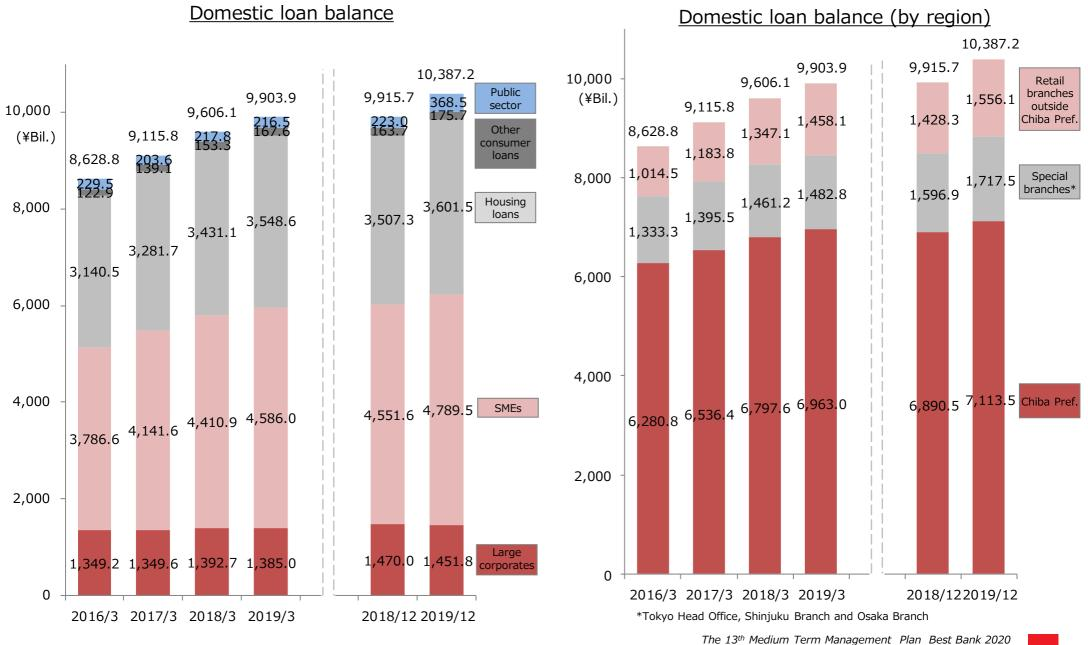
Profit attributable to owners of parent



Final Stage - 3 years of value co-creation

Loans

Final Stage - 3 years of co-creation

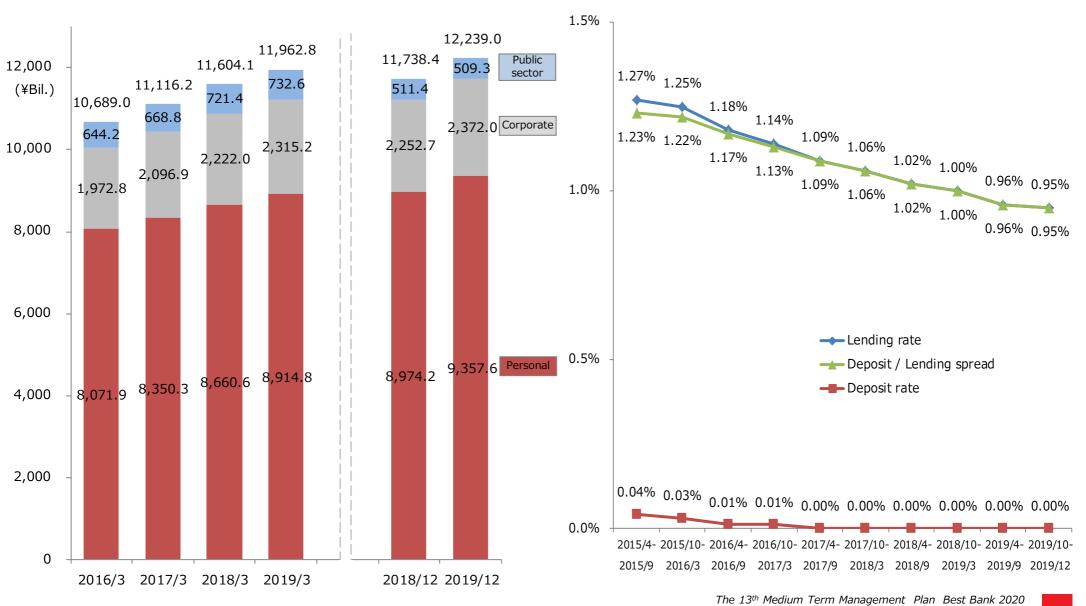


Final Stage - 3 years of value co-creation

Deposits

Domestic deposit balance

Changes in domestic deposit/lending rates

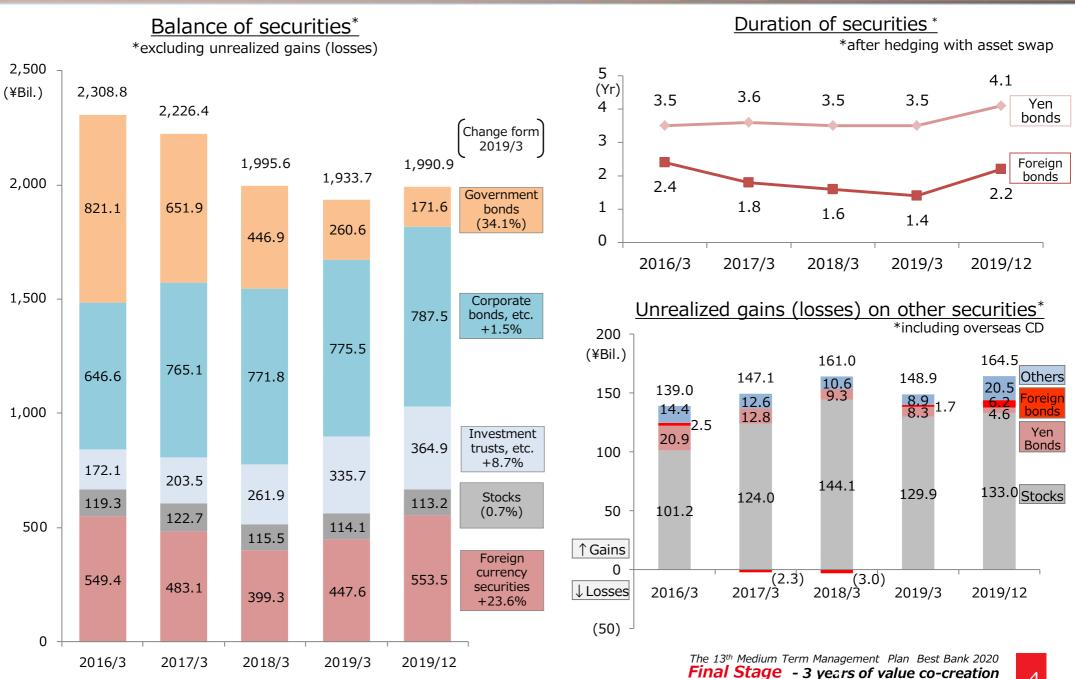


Final Stage - 3 years of value co-creation

Securities

The 13th Medium Term Management Plan Best Bank 2020

Final Stage - 3 years of co-creation



Inquiries related to this presentation should be addressed to:

The Chiba Bank, Ltd. Corporate Planning Division Investor Relations

> Tel: 043-301-8459 Fax: 043-242-9121 E-Mail: ir@chibabank.co.jp

This material was prepared only for the purpose of providing information and does not solicit the purchase or sale of any specific securities.

All or part of the matters described in this material may be revised or changed without prior notice. This materials contains forward-looking statements. These statements are not represented as providing a guarantee of the Bank's future performance, and actual results may be subject to risks and uncertainties. Please note that future performance may differ due to change in business environment, etc.